BelloCell-500 Technical Report IX CESC Cultivation of BHK-21 cells



Description BelloCell-500 provides a powerful tool to achieve high cell density and high productivity of target bioproducts in a cell culture because it has a unique feature of offering high oxygen transfer and low shear stress culture environment. Users can easily collect highly concentrated cells, virus or secreted products from one 500 ml BelloCell-500 bottle. In this study, the application of BelloCell-500 for growth of BHK-21 cells is illustrated. 1.12×10^8 cells/bottle was seeded and obtain a total of 5.51×10^9 cells counted by crystal violet dye nuclei count method at 188.5 hours, with a total 49 folds increase of cell population. Glucose concentration in the culture medium was monitored and kept above 1.0 g/L. This technical sheet provides a general protocol for users to start up their culture. However, the optimum condition of each cell culture for each case may require the users to determine.

Material

Device	Cell Line	Medium	Seed
BelloCell-500	BHK-21	DMEM/10%FBS,	1.12×10 ⁸ cells/bottle
		glucose 4.5g/L,	
		glutamine 6 mmol/L,	
		NaHCO3 2.2 g/L	

Protocol *Detail protocol is in General Instruction Manual

Inoculum preparation Prepare two T-150 flasks. Seed with 7.5×10^6 cells total. Culture at 37° C, 5% CO₂ for total 3 days. Harvest cells by standard trypsinization protocol. Prepare 1.12×10^8 suspend cells, and concentrate cells in 50 ml culture medium. **Inoculation** Pre-warm DMEM/10%FBS medium in 37°C water bath. Take out one BelloCell-500 bottle aseptically and place in a biosafety cabinet. Open the cap and add 450 ml culture medium in the bottle. Dispense 50 ml media containing 1.12×10^8 suspend cells that has been prepared previously on top of the matrix of BelloCell-500. Bring the bottle and lock up on the BelloStage console immediately in incubator at 37° C, 5% CO₂ and start the run immediately. Avoid swirling or shaking the bottle before start compression.





BelloCell-500 Technical Report IX
Cultivation of BHK 21 cells



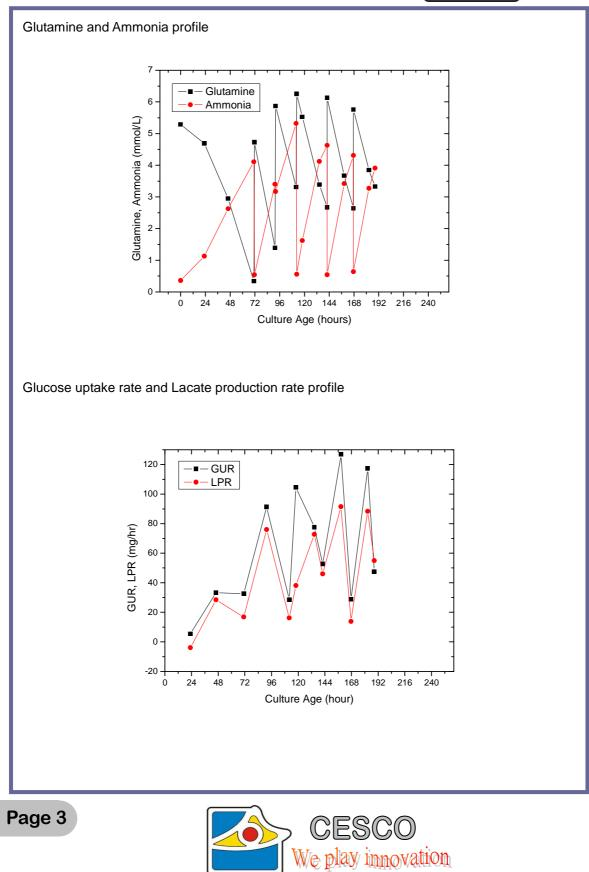
Immobilization Set	p operation parame	ters on the BelloSta	age control box and start the	e				
controller by pressing "START" button. The inoculation parameters are set as below:								
Rising rate	Top holding time	Down rate	Bottom holding time					
2.0 mm/s	20 secs	2.0 mm/s	0 sec					
Culture After 3.5 hours								
parameters are set as below:								
Up rate	Top holding time	Down rate	Bottom holding time					
1.5 mm/s	0 sec	1.5 mm/s	1 min 30 secs					
Monitor the residual gluce	ose concentration an	d the color of medi	um in order to predict the tin	ne				
to change culture mediur	n. The setup parame	ters are only for refer	ence. It does not necessary to	be				
optimum parameters.								
Cell Harvest The cell harvest was followed according to the protocol on CD manual Results Glucose and Lactate profile								
Grand and the second se								





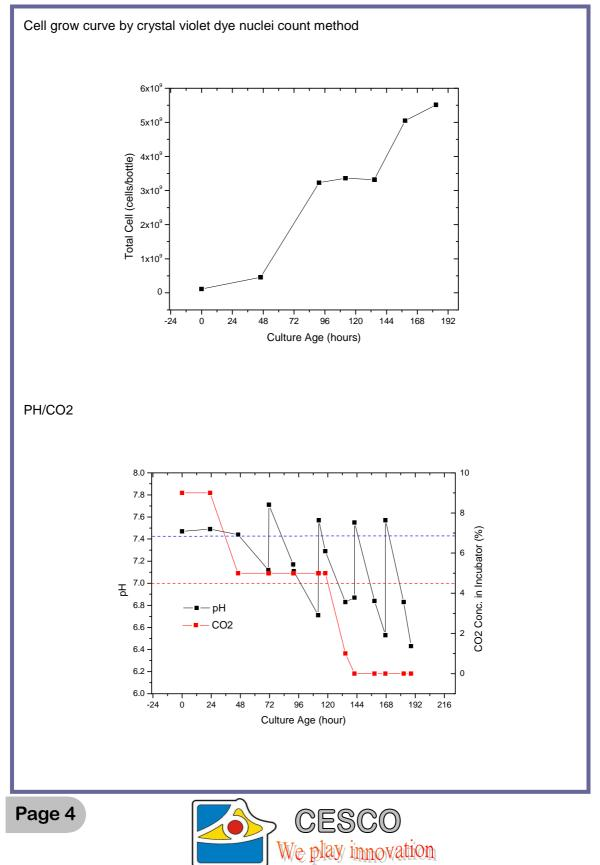
BelloCell-500 Technical Report IX
Cultivation of BHK 21 cells





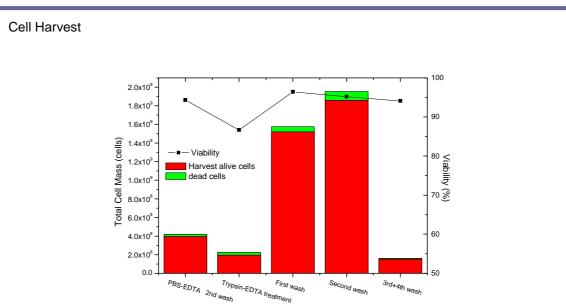
BelloCell-500 Technical Report IX
Cultivation of BHK 21 cells





BelloCell-500 Technical Report IX
Cultivation of BHK 21 cells





The growth of BHK-21 cells in BelloCell-500 is very fast, it requires only 8 days to have nearly 50 folds increase of cell population. The maximum cell density in BelloCell-500 system for BHK21 cells is around 5.5×10^9 cells/bottle. PH is out of control during late phase of culture. We suggest to control the initial glucose concentration to below 3 g/L in order to control the pH within range. For cell harvest, most cells (90%) could be collected before 3rd time of wash with 95% viability.

Summary

Seed	Inoculum volume	Medium volume	Medium
1.12×10 ⁸ cells/bottle	50 ml/bottle	500 ml/bottle	DMEM/10%FCS
Total culture age	Total medium	Total medium	Final cell density
	consumed	replenish frequency	(nuclei count)
188.5 hrs	2500 ml	4	5.51×10 ⁹ cells/bottle

Please contact Cesco Bioengineering Technical support for any questions or comments.

http:// www.cescobio.com.tw

e-mail: info@cescobio.com.tw

